

Updating Secondary Students Passwords & Challenge Questions

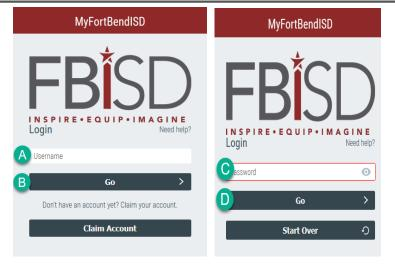
Audience:SecondaryStudents

Purpose: Updating passwords and challenge questions. NOTE: If you have forgotten your network password and your challenge question answers, a teacher at your campus can assist. FBISD Customer Service Center will not have access to do this task for students or parents.

Step '

Access the website https://my.fortbendisd.com

- A. Enter your FBISD Network Username.
- B. Select Go
- C. Enter your FBISD Network Password.
- D. Select Go



Note: The *Claim Account* button is intended for **Authorized Personnel** only.

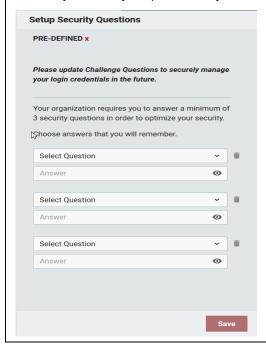
Step 2

Update Your Challenge Question Responses

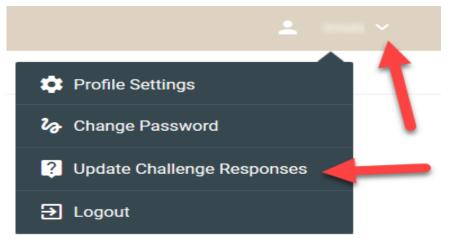
The first time you log into your account, you will be prompted to update your **Challenge Question Responses**. These challenge questions will be used to help create a new password, if you forget your current password.

- You must answer at least 3 of the pre-defined questions.
- Select Save.

Note: If you reset your password, you will not be able to use the last 4 password choices.



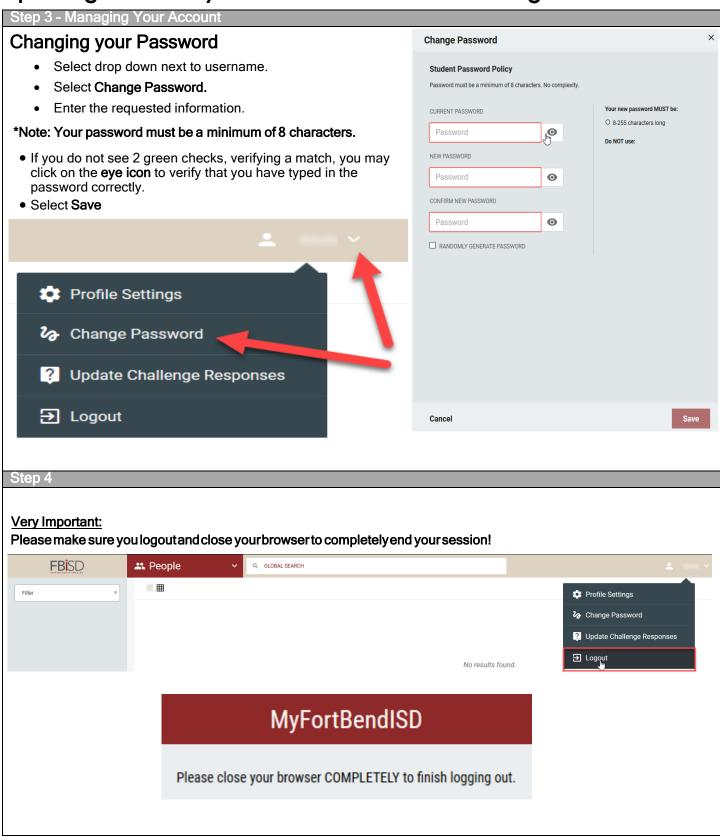
Once you have initially set your challenge question responses, you will have the option of updating your choices by selecting the drop down by your username and selecting **Update Challenge Responses**.



Updated on 02/12/2021 1



Updating Secondary Students Passwords & Challenge Questions



Updated on 02/12/2021 2